## **Nevada Drug Overdose Surveillance Monthly Report**

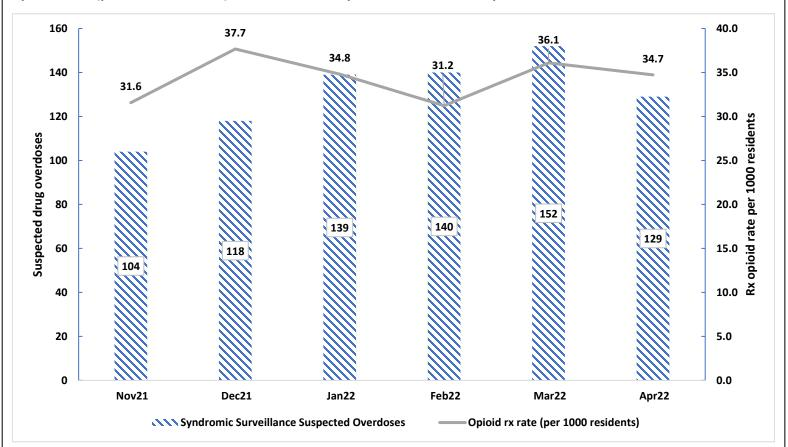
May 2022: Washoe County

The Centers for Disease Control and Prevention (CDC) Overdose Data to Action (OD2A) is a program that supports state, territorial, county, and city health departments in obtaining more comprehensive and timelier data on overdose morbidity and mortality. The program is meant to enhance opioid overdose surveillance, reporting, and dissemination efforts to better inform prevention and early intervention strategies. This monthly report contains information on overdose within **Washoe County** in Nevada utilizing emergency department (ED) visits data from the National Syndromic Surveillance Program and data from the Prescription Drug Monitoring Program (PDMP) for the month of <u>April 2022</u>.

### Report Highlights:

- Suspected drug-related ED visits rates decreased by 15% from March 2022 to April 2022 in Washoe County.
- Suspected drug-related ED visit rates increased by 11% from April 2021 to April 2022 in Washoe County.
- Compared to the previous month, opioid prescriptions rates decreased by 4% in April 2022 in Washoe County.
- Compared to the previous month, rates of co-prescriptions of opioids and benzodiazepines <u>decreased by 7%</u> in April 2022 in Washoe County.

# Figure 1. Suspected drug overdoses from Syndromic Surveillance and hospital reporting with prescription (Rx) opioid rates (per 1000 residents) in Washoe County, November 2021 – April 2022



#### Technical Notes:

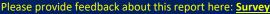
<u>Data Sources</u>: National Syndromic Surveillance Program is a near real-time method of categorizing visits to the ED across Nevada based on a patient's chief complaint and/or discharge diagnosis. The Prescription Drug Monitoring Program is a database of information regarding the controlled substance prescriptions that were dispensed to patients in Nevada.

Case definitions: For National Syndromic Surveillance Program, case definitions and queries for suspected all drug ED visits are created and provided by CDC and include chief complaint keywords and ICD-10-CM discharge diagnosis codes. Opioid prescriptions include any opioid analgesic controlled substance prescriptions dispensed, including schedule II, III, IV prescription opioids that are entered into the PDMP. Co-prescriptions of opioids and benzodiazepines are defined as those who received an opioid and benzodiazepine within the same month.

Analysis: ED visit counts with < 10 counts for any month were not included. The opioid prescription rate for each month per 1000 residents is calculated based off of the estimated annual population for all of the counties in the region based off of State Demographer estimates, so rates calculated may vary slightly compared to other reports.

Limitations: Statewide, the National Syndromic Surveillance Program is estimated to capture visits from approximately 90-95% of Nevada emergency department facilities, and thus may underestimate the occurrence of overdoses across the state. Since not everyone who overdoses is able to make it to the ED, this report may underestimate the total overdose burden in the state. PDMP data show the number of prescriptions filled to Nevada residents, and does not capture whether the medications were taken as prescribed or taken by the prescribed patient. In addition, a person can be included for more than one prescription (not mutually exclusive).

Address questions/comments to Nevada OD2A's opioid epidemiologist, Shawn Thomas, MPH, at shawnt@unr.edu.









## I. Syndromic Surveillance:

Figure 2. Monthly rates for suspected all drug-related ED visits, NV vs Washoe, November 2021 - April 2022 (per 100,000 population)

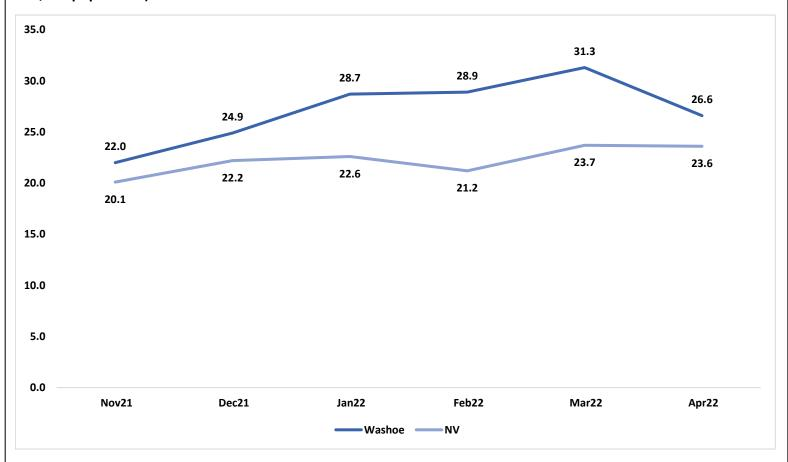
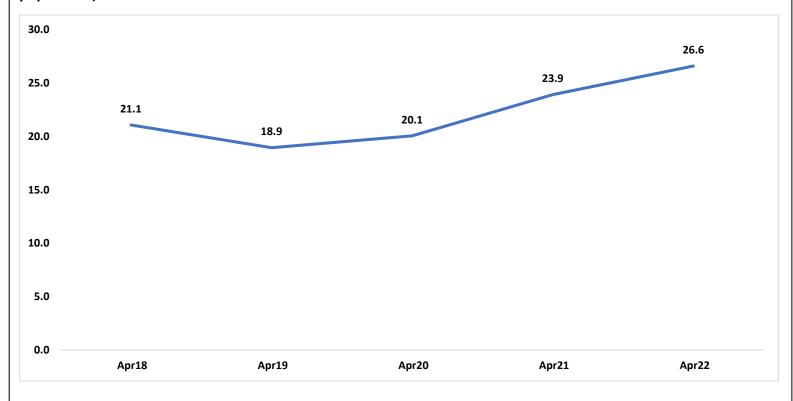


Figure 3. Monthly rates for suspected all drug-related ED visits in Washoe, April 2018-2022 (per 100,000 population)



## II. Prescription Drug Monitoring Program:

Figure 4. Monthly opioid prescription rates per 1,000 residents in NV and Washoe, May 2020-April 2022

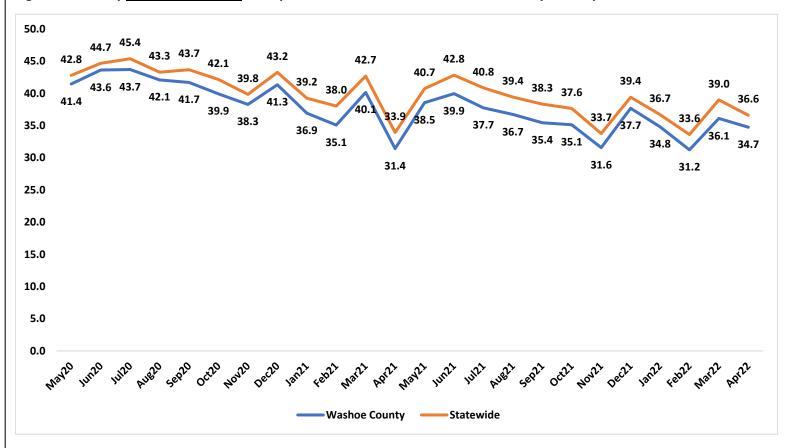
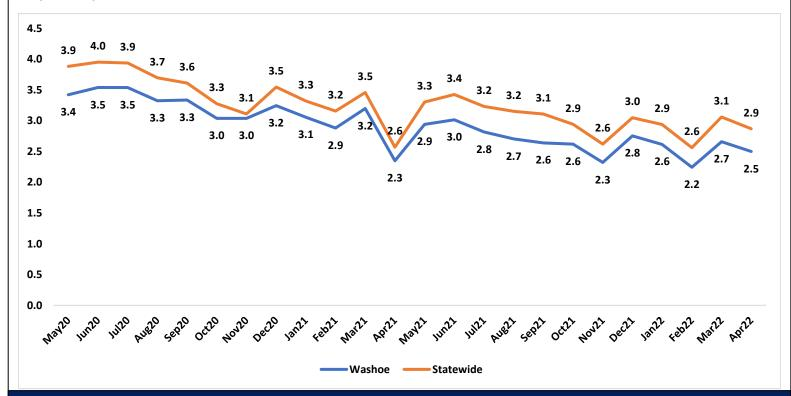


Figure 5. Monthly rates of <u>co-prescriptions of opioids and benzodiazepines</u> per 1,000 residents in NV and Northern Region, May 2020-April 2022



Address questions/comments to Nevada OD2A's opioid epidemiologist, Shawn Thomas, MPH, at <a href="mailto:shawnt@unr.edu">shawnt@unr.edu</a>.





